

# GaAs MULTI-CHIP MODULE

### 870 MHz CATV 25 dB PUSH-PULL AMPLIFIER

#### DESCRIPTION

The MC-7833 is a GaAs Multi-chip Module designed for use in CATV applications up to 870 MHz. This unit has low distortion, low noise figure and return loss across the entire frequency band.

Reliability and performance uniformity are assured by our stringent quality and control procedures.

#### **FEATURES**

- Low distortion
- High linear gain  $G_{L} = 25.0 \text{ dB MIN.} @f = 870 \text{ MHz}$
- Low return loss

#### ORDERING INFORMATION

	Part Number	Order Number	Package	Supplying Form
<r></r>	MC-7833	MC-7833-AZ	7-pin special with heatsink (Pb- Free)	25 pcs MAX./Tray

**Remark** To order evaluation samples, contact your nearby sales office. Part number for sample order: MC-7833-AZ

#### ABSOLUTE MAXIMUM RATINGS (TA = +25°C)

Parameter	Symbol	Ratings	Unit
Supply Voltage	Vdd	30	V
Input Voltage <sup>Note</sup>	Vi	65.0	dBmV
Operating Case Temperature	Tc	-30 to +100	°C
Storage Temperature	Tstg	-40 to +100	°C

Note In case of single tone

Caution: Observe precautions when handling because these devices are sensitive to electrostatic discharge

The information in this document is subject to change without notice. Before using this document, please confirm that this is the latest version.

Document No. PG10092EJ04V0DS (4th edition) Date Published December 2006 NS CP(N)

The mark <R> shows major revised points.

The revised points can be easily searched by copying an "<R>" in the PDF file and specifying it in the "Find what:" field.

#### RECOMMENDED OPERATING CONDITIONS (Zs = ZL = 75 $\Omega$ )

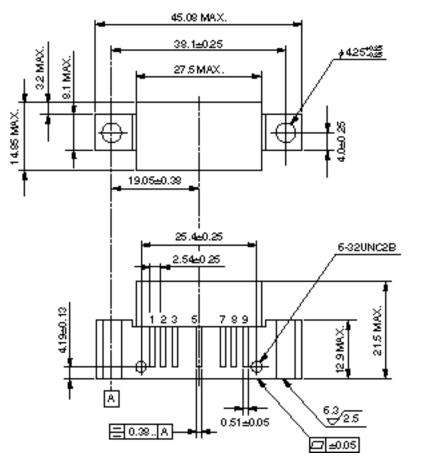
Parameter	Symbol	Test Conditions	MIN.	TYP.	MAX.	Unit
Supply Voltage	Vdd		23.5	24.0	24.5	V
Input Voltage	Vi	110 channel, Flat	-	19.0	25.5	dBmV
Operating Case Temperature	Tc		-30	+25	+85	°C

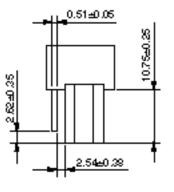
#### ELECTRICAL CHARACTERISTICS (Tc = $30 \pm 5^{\circ}$ C, VDD = 24 V, Zs = ZL = 75 $\Omega$ )

Parameter	Symbol	Test Conditions	MIN.	TYP.	MAX.	Unit
Linear Gain	G∟	f = 870 MHz	25.0	-	26.0	dB
Gain Slope	GSlope	f = 40 to 870 MHz	1.0	-	1.8	dB
Gain Flatness	GFlatness	f = 40 to 870 MHz, Peak to valley	-	-	0.7	dB
Noise Figure 1	NF1	f = 50 MHz	-	_	5.5	dB
Noise Figure 2	NF2	f = 870 MHz	-	_	6.0	dB
Operating Current	IDD	P <sub>in</sub> = None	180	_	240	mA
Composite Triple Beat	СТВ	110 channel,	-	_	-57	dBc
Cross Modulation	ХМ	Vo = 44 dBmV, Flat	-	-	-50	dBc
Composite 2nd Order Beat	CSO		-	-	-57	dBc
Input / Output Return Loss 1	RL1	f = 40 to 160 MHz	20	-	-	dB
Input / Output Return Loss 2	RL2	f = 160 to 320 MHz	19	-	-	dB
Input / Output Return Loss 3	RL3	f = 320 to 640 MHz	17.5	_	-	dB
Input / Output Return Loss 4	RL4	f = 640 to 870 MHz	16	-	-	dB

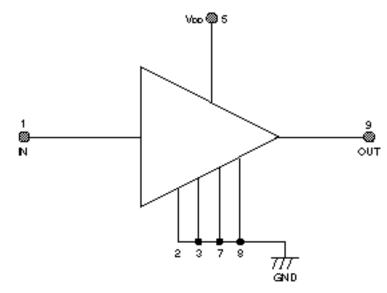
#### PACKAGE DIMENSIONS

#### 7-PIN SPECIAL WITH HEATSINK (UNIT: mm)





**PIN CONNECTION** 



Data Sheet PG10092EJ04V0DS

#### NOTES ON CORRECT USE

- (1) The space between PC board and root of the lead should be kept more than 1 mm to prevent undesired stress to the lead and also should be kept less than 4 mm to prevent undesired parasitic inductance. Recommended that space is 2.0 to 3.0 mm typical.
- (2) Recommended torque strength of the screw is 59 to 78 Ncm.
- (3) Form the ground pattern as wide as possible to minimize ground impedance.(to prevent undesired oscillation)

All the ground pins must be connected together with wide ground pattern to decrease impedance difference.

#### **RECOMMENDED SOLDERING CONDITIONS**

This product should be soldered and mounted under the following recommended conditions. For soldering methods and conditions other than those recommended below, contact your nearby sales office.

Soldering Method	Soldering Co	Recommended Condition Symbol	
Partial Heating	Peak temperature (pin temperature) Soldering time (per pin of device)	: 350°C or below <sup>Note</sup> : 3 seconds or less	-

**Note** The point of pin part heating must be kept more than 1.2 mm distance from the root of lead.

Caution GaAs Products	This product uses gallium arsenide (GaAs). GaAs vapor and powder are hazardous to human health if inhaled or ingested, so please observe the following points.
	<ul> <li>Follow related laws and ordinances when disposing of the product. If there are no applicable laws and/or ordinances, dispose of the product as recommended below.</li> </ul>
	<ol> <li>Commission a disposal company able to (with a license to) collect, transport and dispose of materials that contain arsenic and other such industrial waste materials.</li> </ol>
	<ol><li>Exclude the product from general industrial waste and household garbage, and ensure that the product is controlled (as industrial waste subject to special control) up until final disposal.</li></ol>
	Do not burn, destroy, cut, crush, or chemically dissolve the product.
	Do not lick the product or in any way allow it to enter the mouth.

# **AMEYA360** Components Supply Platform

# Authorized Distribution Brand :



# Website :

Welcome to visit www.ameya360.com

# Contact Us :

## > Address :

401 Building No.5, JiuGe Business Center, Lane 2301, Yishan Rd Minhang District, Shanghai , China

# > Sales :

- Direct +86 (21) 6401-6692
- Email amall@ameya360.com
- QQ 800077892
- Skype ameyasales1 ameyasales2

# **Customer Service** :

Email service@ameya360.com

# > Partnership :

Tel +86 (21) 64016692-8333

Email mkt@ameya360.com