

# Datasheet Evaluation Kit EK-P3

For SDP600 series differential pressure Sensors

- **Evaluation Kit**
- Applicable to SDP5xx/6xx/7xx sensors
- Viewer Software for download
- Easy connection via USB Interface



### **Product Summary**

The evaluation kit EK-P3 contains everything needed for fast evaluation and qualification of the SDP600 series differential pressure sensors. It contains a USB dongle, a SDP610 differential pressure sensor and an adapter cable to connect the sensor to the USB-donale.

With this equipment, first measurements can be done within a couple of minutes.

The viewer software can be downloaded from the Sensirion web page and includes some simple datalogger features.

# Set Up of EK-P3

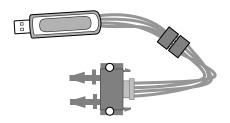


Figure 1 Schematic of Evaluation Kit EK-P3. USB Dongle with I2C to USB converter. SDP6xx sensor is connected via plug to this USB dongle. Viewer software must be downloaded from the Sensirion web page.

### **Material Contents**

- 1 EK-P3 USB Stick: Contains USB to I2C translator capabilities.
- 1 Sensor cable of 20 cm length with plug for connecting sensors with USB dongle.
- 1 SDP610 sensor: Digital Sensor with I2C output. Please refer to datasheet for the SDP600 series for more details:

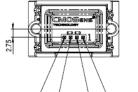
http://www.sensirion.com/en/pdf/product information/Data sheet SDP600series differential pressure sensor.pdf

### **Installation Guide**

Step 1: Connect USB-stick to PC and install viewer software. Viewer Software must be downloaded from the Sensirion web page at:

http://www.sensirion.com/en/Installationsprogramme/USB-Sensor-Viewer\_Setup.msi.

Step 2: Connect the sensor via the adapter cable to the USB-stick (see figure 2).





Data GND VDD Clock

Figure 2 Pin assignment of SDP6xx on PCB top view from left to right. Connect cable such that yellow cable is connected to data, black (GND), red (Vdd) and green (clock).

WARNING: Reverse polarity connection might damage sensor permanently.

**Step 3:** Start software. Please note that the USB stick, sensor cable and sensor must be connected to the computer before starting the software. Please choose SDP6xx series and press OK button.



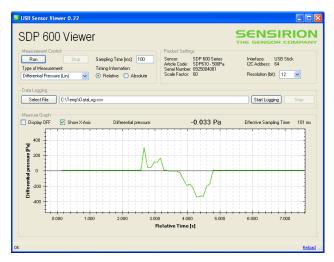
Step 4: Press run to start the measurement or chose advanced settings like described in the next section.

### **Viewer Software**

The viewer software displays differential pressure over time. It allows selecting all available resolutions, absolute or relative timing and free choice of sampling time (sampling time is limited to 8 ms due to the USB-stick not because of the sensor). Furthermore, the output signal



may be displayed as linearized or raw data. The data can be logged, stored and exported to Excel format.



When starting the viewer software, the right sensor must be selected in a first window (please select SDP 600 series). The settings must be chosen and then the measurement may be started. Choose the type of measurement, the resolution and sampling time and press the run button. The software has a simple data logger feature which saves data as csv-file.

### **Device Certification**

The Evaluation Kit EK-P3 is RoHS and WEEE compliant.

## **Ordering Information**

Use the part names and item numbers shown in the following table when ordering the EK-P3 evaluation kit. For the latest product information and local distributors, visit www.sensirion.com.

Part name	Description / Output	Item number
EK-P3	SDP600 series evaluation kit	1-100766-01

# **Revision History**

Date	Version	Page(s)	Author	Changes
August 2010	1.0	1 – 3	DAT	Initial release
December 2010	1.1	2	DAT	New Link to Software



# **Important Notice**

### Warning, Personal Injury

Do not use this product as safety or emergency stop devices or in any other application where failure of the product could result in personal injury. Do not use this product for applications other than its intended and authorized use. Before installing, handling, using or servicing this product, please consult the data sheet and application notes. Failure to comply with these instructions could result in death or serious injury.

If the Buyer shall purchase or use SENSIRION products for any unintended or unauthorized application, Buyer shall defend, indemnify and hold harmless SENSIRION and its officers, employees, subsidiaries, affiliates and distributors against all claims, costs, damages and expenses, and reasonable attorney fees arising out of, directly or indirectly, any claim of personal injury or death associated with such unintended or unauthorized use, even if SENSIRION shall be allegedly negligent with respect to the design or the manufacture of the product.

### **ESD Precautions**

The inherent design of this component causes it to be sensitive to electrostatic discharge (ESD). To prevent ESD-induced damage and/or degradation, take customary and statutory ESD precautions when handling this product.

See application note "ESD, Latchup and EMC" for more information.

### Warranty

SENSIRION warrants solely to the original purchaser of this product for a period of 12 months (one year) from the date of delivery that this product shall be of the quality, material and workmanship defined in SENSIRION's published specifications of the product. Within such period, if proven to be defective, SENSIRION shall repair and/or replace this product, in SENSIRION's discretion, free of charge to the Buyer, provided that:

 notice in writing describing the defects shall be given to SENSIRION within fourteen (14) days after their appearance;

- such defects shall be found, to SENSIRION's reasonable satisfaction, to have arisen from SENSIRION's faulty design, material, or workmanship;
- the defective product shall be returned to SENSIRION's factory at the Buyer's expense; and
- the warranty period for any repaired or replaced product shall be limited to the unexpired portion of the original period.

This warranty does not apply to any equipment which has not been installed and used within the specifications recommended by SENSIRION for the intended and proper use of the equipment. EXCEPT FOR THE WARRANTIES EXPRESSLY SET FORTH HEREIN, SENSIRION MAKES NO WARRANTIES, EITHER EXPRESS OR IMPLIED, WITH RESPECT TO THE PRODUCT. ANY AND ALL WARRANTIES, INCLUDING WITHOUT LIMITATION, WARRANTIES OF MERCHANTABILITY OR FITNESS FOR A PARTICULAR PURPOSE, ARE EXPRESSLY EXCLUDED AND DECLINED.

SENSIRION is only liable for defects of this product arising under the conditions of operation provided for in the data sheet and proper use of the goods. SENSIRION explicitly disclaims all warranties, express or implied, for any period during which the goods are operated or stored not in accordance with the technical specifications.

SENSIRION does not assume any liability arising out of any application or use of any product or circuit and specifically disclaims any and all liability, including without limitation consequential or incidental damages. All operating parameters, including without limitation recommended parameters, must be validated for each customer's applications by customer's technical experts. Recommended parameters can and do vary in different applications.

SENSIRION reserves the right, without further notice, (i) to change the product specifications and/or the information in this document and (ii) to improve reliability, functions and design of this product.

© Copyright 2010 by SENSIRION. CMOSens® is a trademark of SENSIRION All rights reserved

# **Headquarter and Sales Offices**

Headquarter

 SENSIRION AG
 Phone:
 +41 44 306 40 00

 Laubisruetistr. 50
 Fax:
 +41 44 306 40 30

 CH-8712 Staefa ZH
 info@sensirion.com

 Switzerland
 http://www.sensirion.com/

Sales Office USA:

 SENSIRION Inc.
 Phone: +1 805 409 4900

 2801 Townsgate Rd., Suite 204
 Fax: +1 805 435 0467

 Westlake Village, CA 91361
 michael.karst@sensirion.com/

 USA
 http://www.sensirion.com/

Sales Office Japan:

SENSIRION JAPAN Co. Ltd.

Postal Code: 108-0074
Shinagawa Station Bldg. 7F,
4-23-5, Takanawa, Minato-ku
Tokyo, Japan

Phone: +81 3 3444 4940
Fax: +81 3 3444 4939
info@sensirion.co.jp
http://www.sensirion.co.jp

Sales Office Korea:

SENSIRION KOREA Co. Ltd. Phone: +82 31 440 9925~27

#1414, Anyang Construction Tower B/D,
1112-1, Bisan-dong, Anyang-city
Gyeonggi-Province
South Korea

Fax: +82 31 440 9927
info@sensirion.co.kr
http://www.sensirion.co.kr

Sales Office China:

PR China

Sensirion China Co. Ltd. phone: +86 755 8252 1501
Room 2411, Main Tower fax: +86 755 8252 1580
Jin Zhong Huan Business Building,
Futian District, Shenzhen,
Postal Code 518048

phone: +86 755 8252 1501
fax: +86 755 8252 1580
info@sensirion.com.cn
www.sensirion.com.cn

Find your local representative at: http://www.sensirion.com/reps

# AMEYA360 Components Supply Platform

# **Authorized Distribution Brand:**

























# Website:

Welcome to visit www.ameya360.com

# Contact Us:

# > Address:

401 Building No.5, JiuGe Business Center, Lane 2301, Yishan Rd Minhang District, Shanghai , China

# Sales:

Direct +86 (21) 6401-6692

Email amall@ameya360.com

QQ 800077892

Skype ameyasales1 ameyasales2

# Customer Service :

Email service@ameya360.com

# Partnership :

Tel +86 (21) 64016692-8333

Email mkt@ameya360.com