

# ST7MDT10-20/DVP

### DIP20/SO20 Connection Kit for ST7MDT10-DVP3

DATA BRIEF

The DIP20/SO20 Connection Kit (ST7 MDT10-20/DVP) provides the hardware you need to connect your ST7MDT10-DVP3 emulator to your application when debugging applications for ST7 microcontrollers in DIP20 and SO20 packages.

#### **Connection Kit Contents**

- **DIP20 adapter** (DB586) Allows the connection of your ST7MDT10-DVP3 emulator to your application board in place of your ST7.
- DIP20-DIP20 device adapter (DB535) Adapts the pin out of the DIP20 adapter to the DIP20 footprint of the ST7 on your application board.
- **DIP20-SO20 device adapter** (DB093) Adapts the DIP20 adapter to SO20 footprint of the ST7 on your application board.

The *34-pin flat cable* for connection between the emulator and adapter is provided with your ST7MDT10-DVP3 emulator.

#### For more information...

- ST7-DVP3 User Manual Information common to all DVP3 series emulators
- ST7MDT10-DVP3 Probe User Guide Information specific to ST7MDT10-DVP3

Figure 1. DIP20 adapter, DIP20 device adapter

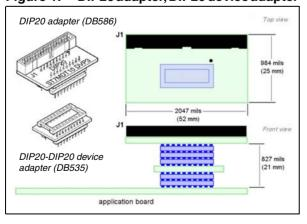
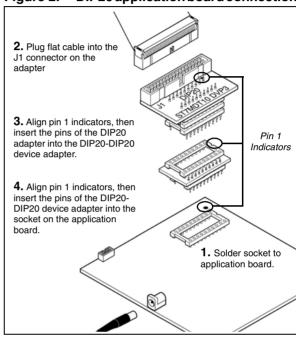
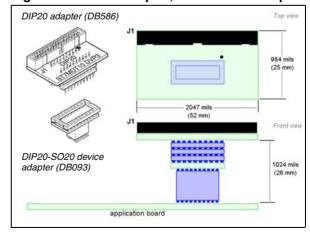


Figure 2. DIP20 application board connection



The pinouts of certain microcontrollers are askew by 90° from the pinout of the DIP20 adapter. The connection to an application requires the use of the DIP20-DIP20 for the following supported devices:

Figure 3. DIP20 adapter, SO20 device adapter



Rev 1

1/3

October 2005

1. Solder the connection pins to your application board. When soldering, insert the connection pins into the device adapter, which serves as a support to ensure correct alignment.

2. Plug flat cable into the J1 connector on the adapter

3. Align pin 1 indicators, then insert the pins of the DIP20 adapter into the DIP20-SO20 device adapter.

Figure 4. SO20 application board connection

# **Revision history**

	Date	Revision	Changes
Ī	12-October-2005	1	Initial release.

57

Information furnished is believed to be accurate and reliable. However, STMicroelectronics assumes no responsibility for the consequences of use of such information nor for any infringement of patents or other rights of third parties which may result from its use. No license is granted by implication or otherwise under any patent or patent rights of STMicroelectronics. Specifications mentioned in this publication are subject to change without notice. This publication supersedes and replaces all information previously supplied. STMicroelectronics products are not authorized for use as critical components in life support devices or systems without express written approval of STMicroelectronics.

The ST logo is a registered trademark of STMicroelectronics. All other names are the property of their respective owners

© 2005 STMicroelectronics - All rights reserved

STMicroelectronics group of companies

Australia - Belgium - Brazil - Canada - China - Czech Republic - Finland - France - Germany - Hong Kong - India - Israel - Italy - Japan - Malaysia - Malta - Morocco - Singapore - Spain - Sweden - Switzerland - United Kingdom - United States of America

www.st.com



# AMEYA360 Components Supply Platform

# **Authorized Distribution Brand:**

























## Website:

Welcome to visit www.ameya360.com

#### Contact Us:

## > Address:

401 Building No.5, JiuGe Business Center, Lane 2301, Yishan Rd Minhang District, Shanghai , China

#### > Sales:

Direct +86 (21) 6401-6692

Email amall@ameya360.com

QQ 800077892

Skype ameyasales1 ameyasales2

## Customer Service :

Email service@ameya360.com

# Partnership :

Tel +86 (21) 64016692-8333

Email mkt@ameya360.com